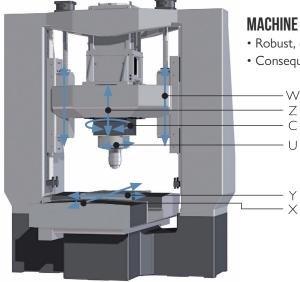




HAUSER 2000 CUSTOMIZED TECHNOLOGY



Y

• Robust, distortion-resistant module

• Consequent lay-out with regard to thermal stability

HAUSER 2000



GUIDEWAYS / MEASURING SYSTEMS / AXES DRIVES

- Sliding guideways wherever required
- Linear guideways wherever possible
- Absolutely smooth stroke reversal
- Measuring systems optimally positioned with regard to the measuring technique
- Axes drives in the centre of friction




GUIDEWAYS

 Scraped sliding guideways in X and Y axis

ATC AUTOMATIC TOOL CHANGER

ATC automatic tool changer with 22 magazine positions, permitting automatic machining with grinding wheels from Ø 3 mm to Ø 50 mm.



OPTIONS AND ACCESSORIES

MEASURING PROBE

Measuring probe for the automatic best fit of work-pieces and for the establishment of measuring protocols.



ROTARY AND ROTARY TILTING AXES

A- and A-B axes in customized version are available as additional units



GRINDING MOTOR

Grinding motor 70S ATC with its extremely wide range of application, from 9000 min-1 to 70000 min-1. This grinding motor, and its state of the arts design is an absolute must for getting optimal use out of the grinding tool changer.

CBN DRESSING UNIT

CBN dressing unit with HF drive, for conditioning (dressing) vitrified and resinoid bond CBN grinding wheels.





CONTROL SYSTEM

If you appreciate user friendly menu programming and insist on the advantages of ISO/DIN programming, then the HAUSER product will be the right choice.

Axis X, Y, C, U, Z and W are CNC controlled, as a standard with Fanuc 30i. Based on this controller we have created HAUSER-Software cycles, ensuring that the control will perfectly cover all the special requirements of jig grinding.

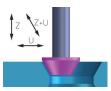
MSS

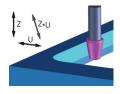
MSS – multi-sensor-system for automatic suppression of "air grinding" and for automatic grinding wheel calibration.

TAPER GRINDING

Automated taper grinding with help of Z-U-axis interpolation.

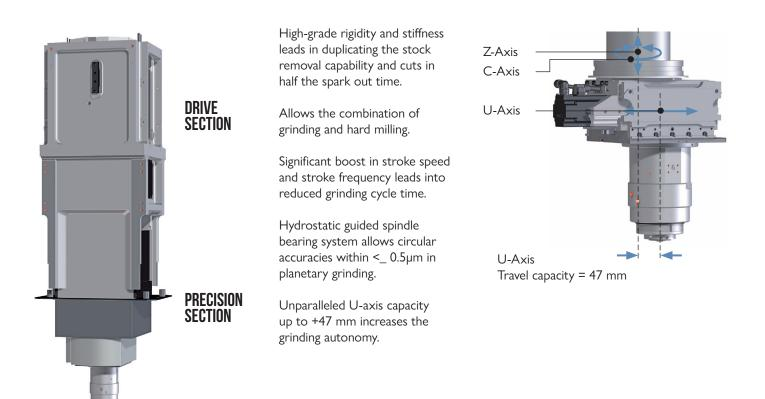








NEW HAUSER JIG GRINDING HEAD





TECHNOLOGY OVERLAP: JIG GRINDING AND HARD FINE MILLING

Thanks to the most modern grinding head technology, the combination of high accurate jig grinding with complementary hard milling becomes a focal point and is successfully used.



MACHINE CONTROL

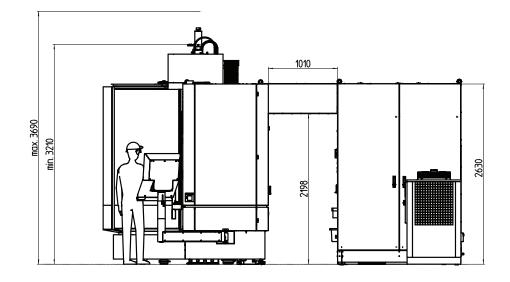
CONTROL SYSTEM FANUC 30i

- Max. number of path: 10 15 path
- Max. total number of control axes:
- 96 axes (72 feed axes, 24 spindles) / 10 path
- 72 axes (56 feed axes, 16 spindles) / 15 path
- Max. number of simultaneous control axes: 24 axes

The big capability of this model helps to realize an advanced multi axis machine tool. Thanks to a number of control axes, various machining processes can be executed at the same time. Its 5-axis machining function can achieve the machining of complex shape. It has the flexibility to control various types of machine tools.



FLOOR PLAN

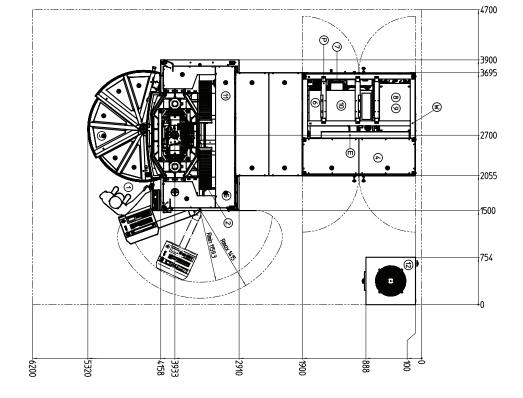


FRONT VIEW

TOP VIEW

LEGEND

- 1 location of the operator
- 2 Jig grinder
- 3 workspace protection (cabin)
- 4 electrical cabinet
- 5 CO2 extinguishing agent container
- 6 coolant system
- 7 pneumatic group
- 8 hydraulic unit
- 9 heat exchangers
- 10 suction system
- 11 coolant lift tonk
- 12 water coolers
- E electrical connection
- P compressed air connection
- W water connection

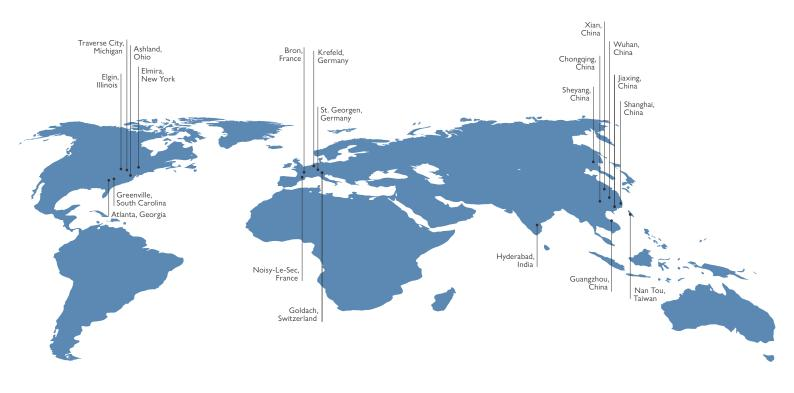


SPECIFICATIONS

Machine Type	Hauser 2000
Work range	
Range of adjustment X, Y mm 550×300	550×300 mm
Vertical adjustment of grinding head (W) mm 450	450 mm
Clearance between table top and U-axis reception face grinding motors mm max. 745	max. 745 mm
Clearance between table top and grinding motor reception nose (70S) mm 0–550	0–550 mm
Diameter ground in planetary mode, with grinding wheel Ø 50 mm / 70S:	
Grinding motor 70S in U-axis central position, automatic grinding mode	max. 144 mm
Grinding motor 70S in U-axis offset position, semi automatic mode	max. 234 mm
• with extension plates	max. 360 mm
Diameter ground in planetary mode, with grinding wheel Ø 100 mm/40S:	
Grinding motor 40S in U-axis central position, automatic grinding mode	max. 194 mm
Grinding motor 40S in U-axis offset position, semi automatic mode	max. 284 mm
• with extension plates	max. 360 mm
Taper grinding, included angle, divergent and convergent (Option)	max. 120 degree
Table	
Working surface	650×432 mm
	10 mm
6 T-slots, width Permissible table load	
	max. 300 kg
Feeds	
Table and saddle X, Y:	
Machining speed	0-4'000 mm/min
Traversing speed	8'000 mm/min
Vertical traversing speed W:	
• Machining speed	0-4'000 mm/min
Traversing speed	8'000 mm/min
Grinding Spindle Z, C, U	
Diameter of the spindle sleeve	125 mm
Basic machine is prepared for use of following grinding spindle speeds:	
For electric grinding motor 40S, infinitely adjustable and programmable	4'000-40'000 min ⁻¹
For electric grinding motor 22S, infinitely adjustable and programmable	4'500 – 22'500 min ⁻¹
For electric grinding motor 45S, infinitely adjustable and programmable	9'000 – 45'000 min ⁻¹
For electric grinding motor 70S, infinitely adjustable and programmable	9'000-70'000 min ⁻¹
System to activate grinding turbine T15	150'000 min ⁻¹
For electric slot grinding attachment, infinitely adjustable	3'900 – 18'300 min ⁻¹
C-axis planetary mode:	
Planetary mode, infinitely adjustable and programmable	1–350 min ⁻¹
C-axis follow-up mode, AC servo-drive	up to 10 min ⁻¹
Z-axis in alternating stroke mode:	
- Z-alternating stroke movement, infinitely adjustable, from	Vmin. 0,500 mm/min
Z-alternating stroke movement, infinitely adjustable up to	Vmax. 26'000 mm/min
Z-stroke frequency	max. 10 Hz
Z-stroke length, infinitely adjustable	0,1 to 170 mm
Z-axis in CNC mode:	0.4200
• Z-axis machining speed	0–4'000 mm/min
• Z-axis traversing speed	8'000 mm/min
U-axis radial travel capacity in CNC mode	from -3 bis +47 mm
Accuracy	
Positional uncertainty of the axes X, Y and W, P (corresponding to VDI/DGQ 3441)	0.0015 mm
Planetary grinding accuracy C:	
Achievable roundness accuracy provided max care is taken	0.0005 mm
Room Temperature Conditions (essential to achieve stated accuracy)	
Ambient temperature	20 -0/+2 °C
Permissible temperature changes	2° in 24 Std., resp. 0.5° in 1 Std. °C
Permissible temperature variations within the machine volume	0.5 °C
Relative humidity	25–75%

All specifications and designs are subject to alterations without notice

HARDINGE WORLDWIDE





Hardinge is a leading international provider of advanced metal-cutting solutions. We provide a full spectrum of highly reliable CNC turning, milling, grinding, and honing machines as well as technologically advanced workholding accessories.

The diverse products we offer enable us to support a variety of market applications in industries including aerospace, agricultural, automotive, construction, consumer products, defense, energy, medical, technology, transportation and more.

We've developed a strong global presence with manufacturing operations in North America, Europe, and Asia. Hardinge applies its engineering and applications expertise to provide your company with the right machine tool solution and support every time.

AMERICAS

GEORGIA Hardinge Corporate 79 W Paces Ferry Rd, 2F Atlanta, GA 30305 P. +800.843.8801

ILLINOIS Hardinge 1755 Brittania Dr Unit 1A Elgin, IL 60124 P. +800.843.8801

MICHIGAN Forkardt 2155 Traversefield Dr Traverse City, MI 49686 P. +800.544.3823 E. tcsales@forkardt.com

NEW YORK Hardinge 1 Hardinge Drive Elmira, NY 14903 P. +800.843.8801 E. info@hardinge.com

OHIO Ohio Tool Works 1374 Enterprise Parkway (TR 743) Ashland, OH 44805 P. +419.281.3700 E. sales@ohiotoolworks.com

EUROPE

SCHWEIZ Hardinge Kellenberger AG Thannäckerstrasse 22 CH-9403 Goldach P. +41 71 2429111 E. info@kellenberger.net

DEUTSCHLAND Hardinge GmbH Fichtenhain A 13c 47807 Krefeld P. +49 2151 496490 E. info@hardinge-gmbh.de

J.G. Weisser Söhne GmbH Johann-Georg-Weisser-Straße 1 78112 St. Georgen P. +49 7724 881-0 E. info@weisser-web.com

FRANKREICH Jones & Shipman SARL 8 Allee des Ginkgos BP 112-69672 Bron Cedex, France P. +33 472 812660

ASIA

CHINA Hardinge Machine (Shanghai) Co. Ltd. 1388 East Kangqiao Road Pudong , Shanghai 201319 P. +86 21 3810 8686

TAIWAN Hardinge Machine Tools B.V., Taiwan Branch No.11,Tzu Li 3rd Rd., Nantou City, 540 Taiwan P. +886 49 2260 536 E. cs@hardinge.com.tw